





## **GAS SCRUBBING TECHNOLOGY**

**'BECOFLEX' ROTARY BRUSH GAS SCRUBBER & DE-DUSTING SYSTEM** 

**PACKED BED SCRUBBERS** 

**VENTURI SCRUBBERS** 


**WET CYCLONE SCRUBBERS** 

**CROSS-FLOW SCRUBBERS** 

**DUST & FUME SCRUBBERS** 

#### **'BECOFLEX' Rotary Brush Scrubber**

A universal, integrated scrubber system to remove solids (coarse or fine), to abate liquid particles (aerosols or droplets), or to scrub noxious gas, present in any industrial gas flow.



## **Technology**

The 'BECOFLEX' principle of operation is a wetted fibre brush rotating at high speed in a special volute fan casing, thus creating an extremely dynamic gas contact.

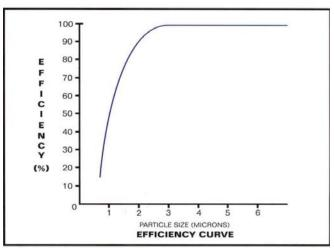
Particles in the dirty exhaust gas stream are drawn into the unit by the suction generated by the rotary brush, and they impact at high speed with the spinning brush fibres and become thoroughly wetted. The next effect is for the particles to be centrifugally washed off, to impact on the wetted inner surface of the volute.

The resulting slurry is then propelled along the bottom of the exit duct to the disengagement vessel, where it falls by gravity to the bottom for removal or recirculation.

The cleaned (wet) gas meanwhile flows upwards from the duct into the disengagement vessel and towards the top gas exit. Usually a 'Becoil' demister is fitted to remove any entrained liquid droplets.

The BECOFLEX system is compact and acts as its own air mover. This usually means there is no need for a separate fan, but in some cases a secondary or main fan is also used, particularly with long upstream processes.

In comparison with the power consumption of a conventional fan, the BECOFLEX will draw up to 60% volume flow for the same power.



Particle Size Efficiency

The BECOFLEX is a **SCRUBBING PROBLEM SOLVER**The BECOFLEX technology is beautifully simple, which appeals to all engineers a often solving a problem with

appeals to all engineers - often solving a problem with existing scrubbing systems.

Alternative gas scrubbing technologies can have disadvantages, such as :

**Packed Towers** have random or structured packing, which block relatively easily with any solids in the gas.

**Wet Cyclones** have medium efficiency only on smaller particle sizes. Also large liquid volumes are required.

**Venturis** are very efficient, but have high energy requirement, high capital cost and high liquid volume.

However, BECOFLEX's main benefits are:

- ✓ It is a self-cleaning wet gas scrubber, where the gas or air impacts on the spinning brush, which is sprayed with low volume liquid. This dynamic action gives excellent gas/liquid contact and means the unit can be very compact.
- ✓ It can handle solids removal with less liquid in & effluent than conventional towers or wet cyclones.
- It can use water or any chemical solution for gas absorbtion or odour control.
- ✓ It can be fitted with packings or other 2<sup>nd</sup> stage equipment for more complex gas absorbtion duty ( the 1<sup>st</sup> stage brush having removed any solids blockage risk ).
- ✓ It acts as its own air moving fan as the brush creates more than just the suction to overcome its own pressure loss, so not only is no separate fan required, it also means it is usually easy to retrofit it to existing process lines.
- ✓ It can act as a solids removal pre-filter in front of, and protecting mist eliminators.



#### **BECOFLEX Rotary Brush Scrubber Materials**

The BECOFLEX brush fibres are made of Polypropylene or PVDF so there is a 100°C temperature limit at the inlet. Spray cooling before the volute may be suitable in some cases. A metal brush can be supplied for BF33 and BF40

The standard materials for the volute and vessel are Carbon Steel, Stainless Steel, Polypropylene / GRP



## **BECOFLEX Design Options**

There are 5 main Design options for the BECOFLEX Technology. A Standard design BF, combinations with sprays and different types of contact bed BFA / BFC / BFP, and a combination with mist eliminators BFCF.

#### **BECOFLEX BF Units Flow / Suction Options**


The Table below shows the Flow rate options for each BECOFLEX BF and BFA Unit, at 3 different Fan Static Pressure (Suction) values.

Note 1: For flows larger than 25,000 m³/hr we combine fan volute units in parallel, feeding into a common exit vessel.

Note 2: For BFC, BFP and BFCF Units, the Flow rate will be lower than shown in the table, due to the extra resistance caused by the filter / packing.

## **BECOFLEX BF Unit Size and Other Data**

The Physical Size, Motor Size and Liquid Spray Rate data for each BECOFLEX BF Unit is shown in the table below.





	Gas Volume m³/hr			Unit Data		
BF MODEL	@ 50mm H <sub>2</sub> O Fan Static Pressure	@ 80mm H₂O Fan Static Pressure	@ 110mm H <sub>2</sub> O Fan Static Pressure	Approximate Dimensions L x W x H (mm)	Motor Size (Kw)	Brush Spray (Litres / minute) @ 50mm H <sub>2</sub> O F.S.P. Gas Volume
BF33	1,000	600	200	1100 x 900 x 1350	1.5	5.0
BF40	2,000	1,400	800	1350 x 1000 x 1600	3.0	10.0
BF49	3,000	2,100	1,200	1550 x 1000 x 1750	4.0	15.0
BF57	4,000	3,000	1,900	1750 x 1150 x 2000	5.5	20.0
BF65	5,500	4,000	2,500	2000 x 1250 x 2200	7.5	27.5
BF73	7,000	5,000	3,300	2200 x 1450 x 2400	11.0	35.0
BF81	8,500	6,400	4,200	2400 x 1500 x 2600	11.0	42.5
BF89	10,500	7,800	5,100	2600 x 1550 x 2800	15.0	52.5
BF98	12,000	9,400	6,200	2800 x 1700 x 3000	18.5	60.0
BF114	17,000	12,900	8,700	3300 x 1800 x 3400	22.0	85.0
BF130	25,000	16,800	11,500	3600 x 1950 x 3650	30.0	125.0



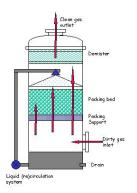


#### 'BEGG COUSLAND' Gas Scrubbers

Begg Cousland can design and supply all types of gas scrubbing equipment, either as 'end-of-pipe' pollution control or as a gas cleaning stage within a process.

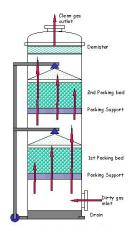
Gas scrubbers are all designed to ensure a good contact and mixing between gas and liquid, usually for Absorption Odour control or Particulate removal. Desorption and Distillation are also mass transfers done in columns. Below are the most common designs we supply.

Option 1. Conventional Packed Bed Scrubber



This design removes gas by absorption or by chemical reaction. Suitable for odour control also.

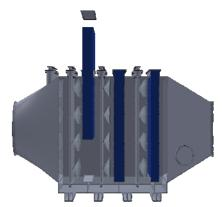
Option 2. 2 Stage Packed Bed Scrubber



This design removes 2 different gases by absorption or by chemical reaction with different liquors with a dividing tray. Suitable for 1st stage 'stripping' and 2nd stage scrubbing.

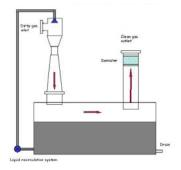
Packed bed scrubbers are designed to give excellent gas / liquid contact and residence time for the reactions, but can be blocked by solid particulates. Where solids are present it is best to use a different design or have a solids removal stage first, to prevent the fouling of the packings. Begg Cousland offer the BECOFLEX technology for wet removal of solids and cross-flow scrubbers equipped with BLUEFIL® structured mesh packing stages.

Option 3. 4 Stage Cross-Flow Scrubber

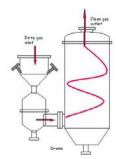


High energy / high efficiency Venturis use a cyclone stage afterwards, and can remove 0.1 micron dust. It is not prone to blockage. Eductor Venturis are used where 'sticky' solids are present or where the high liquid flow can condense.

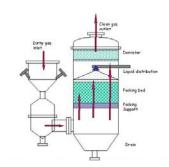
Option 4. Eductor Venturi Scrubber



Option 5. Venturi Scrubber + Cyclone



Option 6. Combination Venturi + Packed Bed



For further information, please contact us at

Begg Cousland Envirotec Ltd.

205 White Studios, 62 Templeton Street,

Glasgow G40 1DA, United Kingdom



Tel + 44 141 556 2289

Fax + 44 141 550 1653

E-mail: info@bcenvirotec.com

Web: www.beggcousland.com







PHOSPHATE FERTILISER PLANT GAS SCRUBBING TECHNOLOGY

**CROSS-FLOW SCRUBBERS (BLUEFIL®)** 

'BECOFLEX' ROTARY BRUSH GAS SCRUBBER & DE-DUSTING SYSTEM

VENTURI, WET CYCLONE & PACKED BED SCRUBBERS

#### **'BEGG COUSLAND' Cross-Flow Scrubbers**

Begg Cousland can design and supply all types of gas scrubbing equipment, either as 'end-of-pipe' pollution control, or as part of a process.


In Phosphate Fertiliser plants (MAP / DAP / NPK) there are many applications for scrubbers to capture solids, aerosols, fumes or gases, most of which have inherent difficulties of blockage and the need for regular maintenance / washing of internals.

#### For example:

- Fluosilisic Acid H<sub>2</sub>FiS<sub>6</sub> Fumes (FSA)
- Reactor Off Gas
- Granulator Emissions

A common technology employed is a Cross-Flow scrubber, where the dirty gas is drawn horizontally through a series of scrubbing and filtration stages. In sequence these stages wet the gas, scrub the gas, and lastly demist the gas, with the option to have a penultimate absorption stage.


The Begg Cousland Cross-Flow Scrubber design is based on BlueFil ® meshpad materials made by Benvitec Environment, which are used either as a scrubbing stage packing bed or as a final demister stage.



**Typical Cross-Flow Scrubber Arrangement** 

This system has many beneficial features. For instance:

- The BlueFil ® meshes come in a range of materials and styles. Mostly we use PP or ETFE. The meshpads will be composed of a mix of layers of coarse / medium / fine styles (see BlueFil ® Mesh Styles table), to suit each application and customer needs.
- The BlueFil ® MX095 mesh has the optimum depth and open volume on the market, reducing pressure loss – not efficiency – and meaning it is easier to wash, slower to block, simpler to install and seal than other meshes.
- The drained spray liquids can be re-cycled in a reverse sequence (stage by stage), to minimize final effluent volume.
- The BlueFil ® meshpad panels are installed vertically through access doors on the roof of the vessel. This can be done with front and back grid frames or as layers folded over a top rail inside a metal cassette. In either way they are able to be removed and re-fitted easily for washing.



3 Stage Cross-Flow Scrubber Internal Arrangement

BlueFil ® Pad Style	Efficiency >10µ	Efficiency >5µ	Efficiency >3µ	Efficiency >2µ
MX 99-10	99%	70-85%		
MX99-5	100%	99%	70-90%	
MX99-3	100%	100%	99%	80-85%
MX99-2	100%	100%	100%	99%

The BlueFil ® Pad Styles above are combinations of individual layers from the Mesh Types / Specifications below:

BlueFil ® Mesh Type	Free Volume %	Thickness (nominal) mm	Surface Area m2/m3	
MX 095	96	30	129	
MX 094H	96	23	167	
MX 094L	93	14	272	
MX 040	97	12	314	
MX 020	96	5	770	
MX 010 95		2	1508	

These BlueFil ® mesh can replace similar meshes or meshpads with like-for-like specifications or give better efficiency and/or pressure loss and/or blocking resistance.



BlueFil ® in a cassette



BlueFil® panel + grids

#### **'BECOFLEX' Rotary Brush Scrubber**

A universal, integrated scrubber system to remove solids & liquid particles or to scrub noxious gas emissions.


The 'BECOFLEX' has a wetted fibre brush rotating at high speed in a special volute fan casing, which creates an extremely dynamic gas contact.

Particles in the dirty exhaust gas stream are drawn into the unit by the suction generated by the rotary brush, and they impact at high speed with the spinning brush fibres and become thoroughly wetted. The next effect is for the particles to be centrifugally thrown off, to impact on the wetted inner surface of the volute.

The effluent slurry is then propelled along the exit duct to the disengagement vessel, where it falls to the bottom for removal or recirculation.


The cleaned (wet) gas meanwhile flows upwards in the disengagement vessel to a BlueFil® or 'Becoil' demister to remove any entrained liquid droplets.

The BECOFLEX system has been successfully used in the Phosphate industry as a stand-alone scrubber package for fugitive fume emission capture from transport wagon loading, discharging or washing. By means of a flexible hose or hood, the Phosphate rock dust and the P2O5 fumes are then drawn into the volute by the suction generated by the rotating brush. The brush is sprayed with water which is recycled from a pump tank.



**Becoflex BF Unit Combined with Cross Flow Scrubber** 

	Gas Volume m <sup>3</sup> /hr			Unit Data		
BF MODEL	@ 50mm H₂O Fan Static Pressure	@ 80mm H₂O Fan Static Pressure	@ 110mm H <sub>2</sub> O Fan Static Pressure	Approximate Dimensions L x W x H (mm)	Motor Size (Kw)	Brush Spray (Litres / minute) @ 50mm H <sub>2</sub> O F.S.P. Gas Volume
BF33	1,000	600	200	1100 x 900 x 1350	1.5	5.0
BF40	2,000	1,400	800	1350 x 1000 x 1600	3.0	10.0
BF49	3,000	2,100	1,200	1550 x 1000 x 1750	4.0	15.0
BF57	4,000	3,000	1,900	1750 x 1150 x 2000	5.5	20.0
BF65	5,500	4,000	2,500	2000 x 1250 x 2200	7.5	27.5
BF73	7,000	5,000	3,300	2200 x 1450 x 2400	11.0	35.0
BF81	8,500	6,400	4,200	2400 x 1500 x 2600	11.0	42.5
BF89	10,500	7,800	5,100	2600 x 1550 x 2800	15.0	52.5
BF98	12,000	9,400	6,200	2800 x 1700 x 3000	18.5	60.0
BF114	17,000	12,900	8,700	3300 x 1800 x 3400	22.0	85.0
BF130	25,000	16,800	11,500	3600 x 1950 x 3650	30.0	125.0



#### **BECOFLEX BF Units Flow / Suction Options**

The Table above shows the Flow rate options for each size of BECOFLEX BF Unit, at 3 different Fan Static Pressure (Suction) values.

For flows larger than 25,000 m<sup>3</sup>/hr we combine fan volute units in parallel, feeding into a common exit vessel.

## **BECOFLEX BF Unit Size and Other Data**

The Physical Size, Motor Size and Liquid Spray Rate data for each BECOFLEX BF Unit is shown in the table above.

The BECOFLEX system is compact and acts as its own air mover. This usually means there is no need for a separate fan, but in some cases a secondary or main fan is also used, particularly with long upstream processes.



## BECOFLEX Rotary Brush Scrubber Materials The BECOFLEX haven fibres are made of BB or BV/DI

The BECOFLEX brush fibres are made of PP or PVDF so there is a 60 or 100°C temperature limit at the inlet.

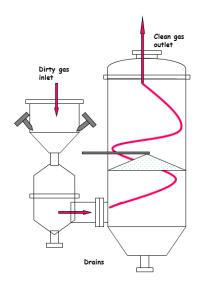
The standard materials for the volute and vessel are Carbon Steel, Stainless Steel, Polypropylene / GRP

# **'BEGG COUSLAND' Counter-current Packed Bed Fume & Tail Gas Scrubbers**

Begg Cousland can design and supply all types of gas scrubbing equipment, either as 'end-of-pipe' pollution control or as a gas cleaning stage within a process.

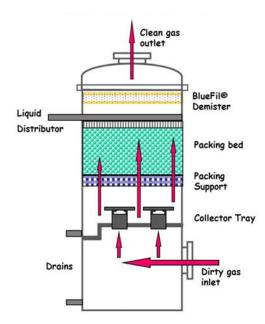
Packed bed scrubbers are designed to give excellent gas / liquid contact and residence time for the reactions, but can be blocked by solid particulates. Where solids are present it is best to use a different design or have a solids removal stage first, for example a Becoflex Rotary Brush Scrubber, to prevent the fouling of the packings.

## Venturi + Wet Cyclone Scrubber




In some plants a vertical scrubber design is used, either where the risk of solids blockage is minimal or where space is limited and equipment footprint size is critical.

#### Vertical Granulator Scrubber



Some Fluorine scrubbers are vertical and, like the above image of a Granulator Tail Gas Scrubber, can have a 1<sup>st</sup> stage random packing bed with liquid distributor countercurrent followed by a horizontal BlueFil ® Meshpad.



A Vertical Scrubber with BlueFil ® Mesh Packing.



BlueFil ® MX99-10 Pad (not fully assembled)

For further information, please contact us at Begg Cousland Envirotec Ltd.

205 White Studios, 62 Templeton Street,

Glasgow G40 1DA, United Kingdom



Tel + 44 141 556 2289

Fax + 44 141 550 1653

E-mail: info@bcenvirotec.com

Web: www.beggcousland.com